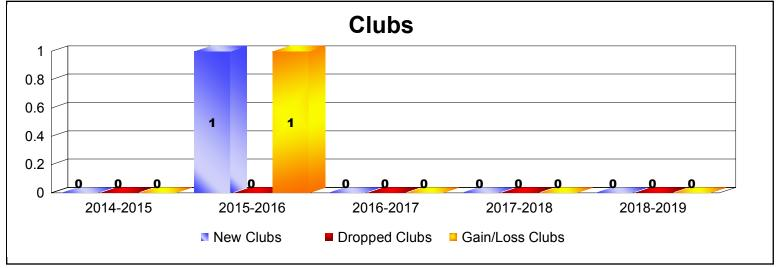
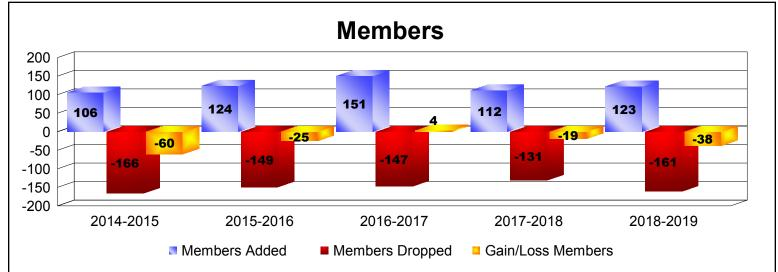
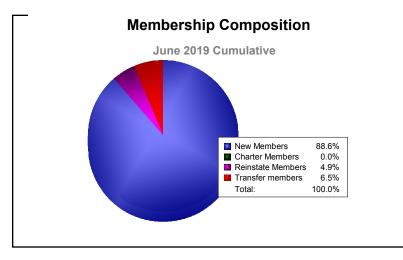
District 110AZ

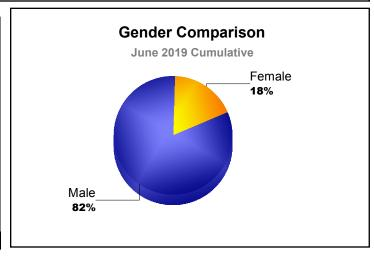
As of June 2019 Cumulative

Year	New Clubs	Dropped Clubs	Gain/ Loss Clubs	New Members	Charter Members	Reinstate Members	Transfer Members	Total Member Added	Total Members Dropped	Gain/ Loss Members
2014-2015	0	0	0	95	0	8	3	106	-166	-60
2015-2016	1	0	1	89	20	14	1	124	-149	-25
2016-2017	0	0	0	133	0	12	6	151	-147	4
2017-2018	0	0	0	99	0	9	4	112	-131	-19
2018-2019	0	0	0	109	0	6	8	123	-161	-38
Average	0	0	0	105	4	10	4	123	-151	-28









MBR0065 Page 1 of 1 10/3/2019 3:08:16PM